





Centerpiece™ Roman Shades PROGRAM REFERENCE GUIDE



Revision Log

Date	Revision
11/15/2022	 General Update: Orientation Change for AC0401 Sheer Elegance collection: Railroad is Standard; Non-Railroad is Optional. Flat Fold without Seams motorized applications max affected. Reverse Fabric Pattern option available for AB0635 & AB0636 Patterns collections. Pg. 8: Added AC0401 notes Pg. 12: Added notes on max height for motorized applications in AC0401 fabric Pg. 19: Updated Side by Side criteria Pg. 22: Updated railroad options for AC0401 Pg. 34: Added AC0401 Orientation Change and Reverse Fabric Pattern to Fabric Info Pg. 35: Added Reverse Pattern option exclusion to Decorative Pillow Covers
1/1/2023	General Update: Discontinued 25CE/25TE/35E motor options for Roman shades. New Motorization available. See dedicated 2023 motorization specs for additional details.
2/15/2023	Pg. 23: Discontinued F0223 Pearl & F0227 Copper from the Rochelle collection Pg. 25: Roman Day & Night Roller Fabric: Discontinued F0892 Linen Sand from the Breeze collection
6/20/2023	Pg. 27, 29: Roman Day & Night Roller Shades – Updated fabric availability for MA & CA states for Commercial Solar Screens & select RD
7/1/2023	Pg. 23: Discontinued F1065 Silver Gray from the Solids collection
7/10/2023	MO Date: 4/24/2023 Pg. 9: Updated lift system connection from every batten to every other batten. Pg. 12: Updated estimated shade stacking height and fold count
9/25/2023	General Update: New Alma, Caroline & Sheer Elegance Fabrics now available Pg. 20-21: Added 24 new colors to the Roman fabric list Pg. 12: Updated Control Location options and added chain length limitation
10/9/2023	Pg. 24: Discontinued F0176 Oatmeal from the Ella collection
10/17/2023	Fabric Notice: F1069 Linen White in the Solids collection is temporarily out of stock. Estimated to be back in stock in January 2024.
10/24/2023	Fabric Notice: F0145 Rich Wheat in the Valencia collection is temporarily out of stock. Estimated to be back in stock in January 2024.
11/13/2023	Pg. 24: Discontinuing F0175 Washed White from the Ella collection
12/1/2023	Pg. 8: Banding Options now available with Alma and Caroline collection fabrics Pg. 24: Discontinued F1056 Oatmeal 0003 from the Libeco™ Belgian Linen collection Pg. 25: Roman Day & Night Roller Fabric: Discontinued F0390 Charcoal from the A400 5% collection
Effective 1/1/2024	Pg. 25: Roman Day & Night Roller Fabrics: Discontinued F1242 Umber & F1243 Steel from the Serene 7% collection, F1447 Natural from the Chelsea collection, and F1510 Pearl from the Summerland collection



Table of Contents

	Page
Features & Benefits	4
General Specs	
Lift Systems & Terminology	5 – 6
Shade Styles, Shade Banding & Lining Options	7 – 9
Railroading & Seaming	10
Size Considerations (Min/Max)	11
General Specifications	12
Mounting Depth Requirements	13
Options	
Roman Day & Night Shades	14
Valance & Valance Return Options	15 – 16
Side by Side Shades	17
Hardware & Accessories	18 – 19
Available Fabrics	
Roman Shade Fabric List	20 – 24
Roman Day & Night – Rear Roller Shade Fabric List	25 – 30
Fabric Information & Additional Options	31 – 33
Decorative Pillow Covers	34
Product Care	35

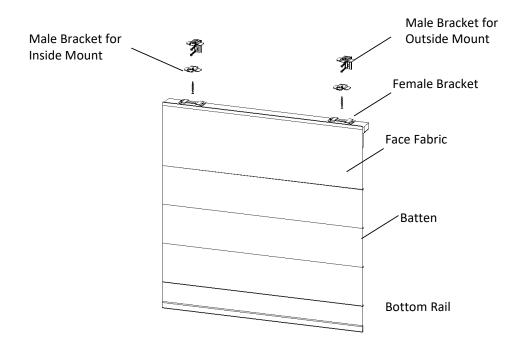


Features & Benefits

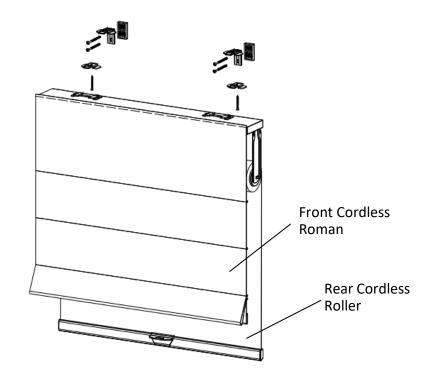
- Customize your view with quality, innovation and versatility that makes it a true icon of style.
- A world of fabrics: Handcrafted from the finest quality fabrics, previously available only through custom draperies, from muted grays, pastels and earth tones, to the luminousness of luxury silk, to the latest in heritage-inspired embroidery and weaves.
- Luxury fold options: Choose Flat Fold or a polished look rooted in simplicity, so perfect it harmonizes
 with virtually any décor. Or choose Soft Fold featuring a distinctive tear drop contour that adds
 fullness.
- Light Control: Choose from Translucent or Blackout Lining with any fabric for optimal light and privacy control
- Better insulation: The unique system comes with additional lining, working as an extra layer
 of insulation for your window.
- Various lift systems: Cordless, Continuous Cord Loop, SmartRelease™ and Motorization
- AeroLiteTM Cordless Lift System
 - Patented Technology: AeroLite[™] cordless lift system enables easy raising and lowering of the shade with ultra-premium cordless control. When raising and lowering, the lift system delivers a smooth experience that's also quieter and more dependable.
 - Easy and intuitive control: To lower, gently pull the concealed shade handle downward to lock it into place. To raise gently pull the handle downward and let the shade rise automatically to the desired position and lock.
 - Convenient and safe: The cord- free design eliminates unsafe and unsightly cords to ensure optimum child and pet safety.

Lift Systems

AeroLite[™] Cordless

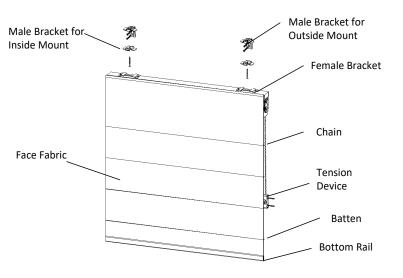


Cordless Day & Night

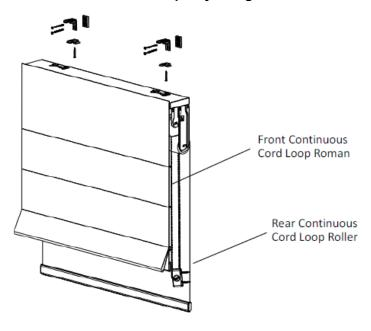


Lift Systems

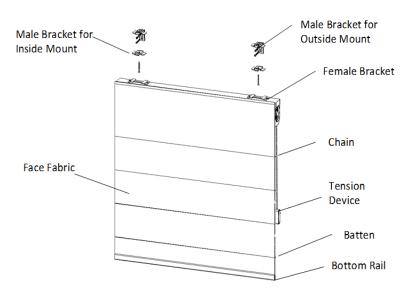
Continuous Cord Loop



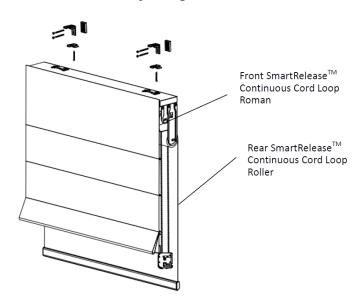
Continuous Cord Loop Day & Night™

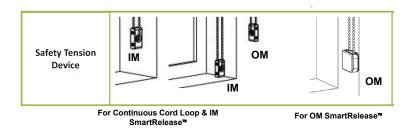


SmartRelease™ Cord Loop



SmartRelease™ Day & Night™





Shade Styles & Banding Options

Shade Styles



Flat Fold without Seams

- Slight light leakage may be seen through pin holes for select fabrics.
- Not available in the Rochelle collection
- Not available for railroading *Exception: AC0401 Sheer Elegance fabric collection



Flat Fold with Batten Back


· Ideal for room darkening solutions



Soft Fold


- · Ideal for room darkening solutions
 - Not available in Sheer fabrics
- Not available in the Lakeside collection

Shade Banding Options, Flat Fold with Batten Back



Ribbon BandedFlat Fold with Batten Back

- Available in select fabrics only
- Available in all lift systems
- · Not available in Day & Night applications



Edge Banded Flat Fold with Batten Back

- · Available in select fabrics only
- Available in all lift systems
- Not available in Day & Night applications



Shade Styles & Banding Options


Ribbon Banded

- · Available in all lift systems, except for Day & Night applications.
- · Only available in Flat Fold with Batten Back
- · Not available in Soft Fold and Flat Fold without Seams
- · Not available with Common Valance
- 1 1/16" ribbon decorate tape along the edges at 2"
- Only available in following fabrics:

Available Ribbon Banded Roman Fabrics

Fabric	Color Code	Color Name
Taylor AA0305	F0210	Corn Silk White
Ella	F0177	Linen
AB0203	F0178	Java
	F1621	Dusk Blue
	F1622	Coronet Blue
	F1623	Dark Shadow
	F1624	Paloma
Alma	F1625	Cloudburst
AA0355	F1626	Whitecap Gray
	F1627	Doeskin
	F1628	Whisper White
	F1629	Chalk White
	F1631	Plum





Ribbon Decorative Tape Colors

Color Code	Color Name
T001	White
T002	lvory
T169	Grey Beige
T201	Black
T402	Light Cocoa
T5124	Dusty Grey

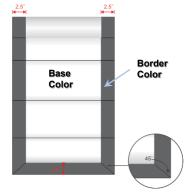
Edge Banded

- · Available in all lift systems, except for Day & Night applications.
- Only available in Flat Fold with Batten Back
- · Not available in Soft Fold and Flat Fold without Seams
- · Not available with Common Valance
- Border size: 2.5"
- Only available in the Lakeside and Alma collections
 - Base colors and Border colors must both be selected from the same collection.

Available Edge Banded Roman Fabrics

	Lakeside AA0210 d Border Colors		b: Alma AA0355 d Border Colors
Color Code	Color Name	Color Code	Color Name
F0183	Milk	F1621	Dusk Blue
F0184	Warm White	F1622	Coronet Blue
F0185	Pebble	F1623	Dark Shadow
F0186	Rich Gold	F1624	Paloma
F0187	Steel Gray	F1625	Cloudburst
F0188	Chocolate Brown	F1626	Whitecap Gray
F0189	Loden Green	F1627	Doeskin
F0190	Deep Ocean	F1628	Whisper White
F0191	Claret	F1629	Chalk White
F0192	Jet Black	F1631	Plum







Shade Styles & Banding Options

Lining Options

All shades must be lined to achieve the desired custom finished look. The two lining options are both white in color with the following transparency options:

- Blackout: 80% Polyester & 20% Cotton
- Translucent: 80% Polyester & 20% Cotton

Note: Effective immediately, the translucent liner fabric has changed in composition but not in color.



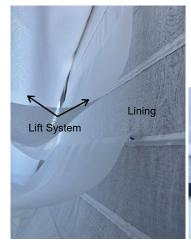


Translucent

Blackout

Lift System

- Please note there is a difference between the lining fabric and Norman[®]'s innovative lift system fabric. The lining is sewn directly to the back of the shade fabric while the lift system is the outermost fabric that is attached periodically to the lining to lift the shade onto the accompanying roller. This unique lift system eliminates the need for cords, shrouds, rings or grommets providing a cleaner appearance while being inherently child and pet safe.
- The lift system will connect to every other batten.





Railroading & Seaming

Please refer to the fabric list for railroad and seaming availability for each fabric.

Railroading

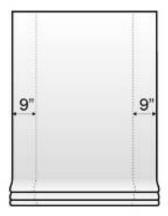
Some fabrics can be turned 90° clockwise (width for height) to accommodate wider windows. Once railroaded, the shade will be horizontally seamed to reach the desired ordered height. Horizontal seams are not as visible as they are made at the battens of a Flat Fold with Batten Back shade and at the sewing lines of a Soft Fold shade.

Exceptions:

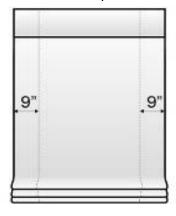
- 1. Railroading is limited to Flat Fold with Batten Back and Soft Fold only.
- 2. Horizontal seaming is not available for Black Gingham F0031 in the Lorraine AB0103 collection. Special max shade height for this fabric can be found on the min/max page.
- 3. Orientation Standard for AC0401 (Sheer Elegance collection): For this fabric only, the railroad orientation will be the Standard. Non-railroaded orientation is still available as an option. With this standard, both orientations are available in Flat Fold with Batten Back and Flat Fold without Seams. See more info here.

Seaming (Vertical)

- When railroading is not available in select fabrics, vertical fabric panels will be joined together to reach the ordered width.
- The fabric panels on either ends will be a minimum of 9" in width, with the center panel varying in width based on the ordered width. This includes the valance, if a valance is specified.

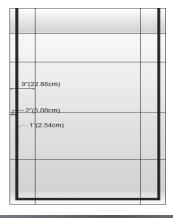






Shade with seams with valance

• Note: For fabric AB0203 Ella when Ribbon Banded, shade widths above 55" will be seamed due to the fabric width limitation. The side panels will be 9" on each side, with the center panel varying in width. The ribbon will run 2" along the edges, which will be on the added 9" seam panels.



Size Considerations (Min/Max)

	Finished Size				
Lift System	Width		L	ength	Max Area
-	Min	Max	Min	Max	
AeroLite™ Cordless	20"	96"	24"	96"	40 FT ²
Continuous Cord Loop	12"	50" for 1½" headrail 96" for 2" headrail	24"	96"	33 FT ² for 1 ½" headrail 64 FT ² for 2" headrail
SmartRelease™	12"	96"	24"	96"	52 FT ²
Cordless Day & Night	20"	96"	24"	96"	40 FT ²
Continuous Cord Loop Day & Night	12"	96"	24"	96"	64 FT ²
SmartRelease™ Day & Night	12"	96"	24"	96"	52 FT ²

^{**}For motorization size considerations, see dedicated motorization specifications.

- All shades must meet the max area limitations.
- Day & Night shades cannot exceed length to width ratio of 3:1, due to telescoping.
- Headrail size:
 - For widths over 50", the 2" headrail will be used.
 - For side by side windows, all shades would be considered large. Therefore, the 2" headrail will be used on all shades.
- **For AC0401 Sheer Elegance fabric in Flat Fold without Seams: The max height for colors in this collection is 96" in the standard railroad orientation. For a max height of 102", please select the optional non-railroad orientation.
- Railroading & Seaming:
 - See the complete fabric list for max fabric width and railroad & seam availability by the fabric.
 - If no Vertical Seams are desired, please refer to the following shade width limitations.

Max shade width <u>without</u> seams	AeroLite Cordless	Cordless Day/Night	Continuous Cord Loop, Continuous Cord Loop Day & Night, SmartRelease, SmartRelease Day & Night, Motorized, Motorized Day & Night
Flat Fold without Seams	Fabric width - 8 3/8"	Fabric width - 9 1/8"	Fabric width - 5 3/4"
Flat Fold with Batten Back (Sheer fabrics only)		Fabric width - 3	3 1/2"
Flat Fold with Batten Back		Fabric width - 1	15/16"
Soft Fold	Fabric width - 2 7/16"		

• When railroaded, F0031 Black Gingham in the Lorraine collection cannot be seammed horizontally and will be limited to the following max heights.

Fabric Exception	Shade Style	Max Shade Height after Railroaded
F0031 Black Gingham,	Flat Fold with Batten Back	36"
Lorraine AB0103	Soft Fold	26"



General Specifications

Size Definition & Deductions

· Finished Shade Size

• IB: Ordered Width - 3/8"

OB: Ordered Width

• Shade allowance: Width = +/- 1/4"; Length = 0" to + 1/2"

• IB deduction for shades under a common valance:

• Shade width = order width - 3/16" for each shade

Estimated Fabric Stack Heights & Fold Count

Flat Fo	old	Soft Fo	old			
Shade Height Stack Height		Shade Height	Stack Height			
24" to 32 5/16" 10.7"		24" to 28 7/8"	9"			
32 3/8" to 44 5/16"	13.1"	29" to 44 7/8"	10.4"			
44 3/8" to 70 5/16"	14.9"	45" to 64 7/8"	11.7"			
70 3/8" to 102"	16.8"	65" to 102"	13.2"			

Soft Fold					
Shade Height	Fold Count				
Up to 36"	3.5				
36 1/8" to 54"	4.5				
54 1/8" to 76"	5.5				
76 1/8" to 88"	6.5				
88 1/8" to 100"	7.5				
100 1/8" to 102"	8.5				

Continuous Cord Loop & SmartRelease™ Chain

Chain options:

• Standard: Plastic chain

Colors: White, Cottage White, Black

Optional: Stainless Steel

Chain	Onder Height (V)	Continuous	Cord Loop	SmartRel	ease™
Length	Order Height (Y)	Plastic Chain	Stainless Steel	Plastic Chain	Stainless Steel
	12"Y≤30"			16"	16"
	30" <y≤42"< td=""><td></td><td></td><td>24"</td><td>24"</td></y≤42"<>			24"	24"
Default	42" <y≤54"< td=""><td>Order be</td><td>sight 0"</td><td>36"</td><td>36"</td></y≤54"<>	Order be	sight 0"	36"	36"
Length	54" <y≤66"< td=""><td>Order ne</td><td>eight - 3"</td><td>48"</td><td>48"</td></y≤66"<>	Order ne	eight - 3"	48"	48"
	66" <y≤90"< td=""><td colspan="2" rowspan="2"></td><td>60"</td><td>60"</td></y≤90"<>			60"	60"
	Y>90"			84"	84"
Ontinual		Custom length available:		The above lengths are	Contains law with acceptables
Optional	All order heights			available as an option.	Custom length available:
Length	Default length ~ 130" Custom length r		Custom length not available.	12" ~ 130".	

- Chain length is measured from the top of the headrail to the bottom of the tension device.
- Chain length tolerance: 0 ~ +1 9/16"
- Color Coordination for Continuous Cord Loop and SmartRelease™:

	Chain Type	Chain Color	Clutch	Safety Tension Device (SmartRelease)	Safety Tension Device (CCL)
Default	Plastic	White	Matches chain color	Matches chain color	Clear
	Plastic	Cottage White	Matches chain color	Matches chain color	Clear
Optional	Plastic	Black	Matches chain color	Matches chain color	Clear
	Stainless Steel	Stainless Steel	White	White	Clear

Control Location

	Single Shade	Common Valance
Default	Right	Right Shade: R Left Shade: L
Optional	Left	N/A

	Day & Night						
	Front Shade Back Shade						
Default	Right	Left					
Optional	Left	Right					



Notes:

^{*}The above information is an estimate for reference only. The actual stack height may vary slightly.

^{**}The max. shade drop is 102" for Motorized Roman shades; and 96" for all other systems.


Mounting Depth Illustrations

System	Mount Type	Min. Mounting Depth	
Cordless Motorized	Semi-IB	1 ¼"	31mm [1 1/4"] 45mm [1 3/4"]
Continuous Cord Loop with 1 ½" headrail	Flush IB	1 ³ ⁄4"	
Continuous Cord Loop with 2" headrail	Semi-IB	1 7/8"	49mm [1 7/8"] 67mm [2 5/8"]
SmartRelease™	Flush IB	2 5/8"	
Cordless Day & Night & Motorized	Semi-IB	1 5/8"	40mm [1 5/8"] 71mm [2 3/4"]
Day & Night	Flush IB	2 ³ / ₄ "	
Day & Night in Continuous Cord Loop	Semi-IB	1 7/8"	49mm [1 7/8"] 74mm [2 15/16"]
SmartRelease™ Day & Night	Flush IB	2 15/16"	

Day & Night Shades

- Available in all lift systems: Cordless, Continuous Cord loop, SmartRelease™ and Motorization
- Fabric options:
 - Front shade: select any current fabric from the Roman Shade Fabric Collection
 - Rear shade: select any current Soluna™ Roller shade fabric collection, except for the following:
 - Not available in A400 (1%), A400 (3%), Aruba, Bali Maui Natural, and Samoa fabric collections

See complete roller fabric availability



Hem Bar Options (For Rear Roller Shades):

Choose from a Plain bottom rail (Standard), or a Fabric-Wrapped bottom rail (Optional).



Plain Hem Bar



Valance & Valance Return Options

- No Valance (Standard)
- Valance (Optional)

(Flat Fold)







Valance Height:

- Flat fold styles: varies depending on the shade height (see chart)
- *Soft fold style: standard height; same height as the first fold

Shade Height	Valance Height
24" to 36"	6" to 7.6"
36 1/8" to 48"	6.8" to 8"
48 1/8" to 60"	7.7" to 8.6"
60 1/8" to 73"	8.2" to 9.3"
73 1/8" to 88"	8.7" to 9.8"
88 1/8" to 102"	8.7" to 9.6"

Note: Applies to Flat Fold only

	Valance & Valance Return Options										
Default	Default Optional										
IM & OM	Inside M	lount	Outside	Mount							
- No Valance	- Valance										
- No Returns	- No Valance Returns	 Wrapped returns 	- Wrapped Returns	 Pleated returns 							

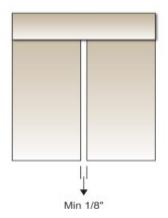
^{*}Side by Side: In order to match Side by Side shades, all shades must have the same valance and valance return type selected.

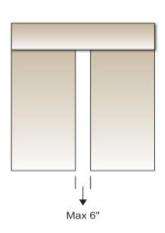



Valance & Valance Return Options

Common Valance

- · 2 headrails under a shared valance
- · Both shades must have the same height
- Minimum gap of 1/8" between shades. A maximum gap of 6" can be requested.
- Overall max width: 144"
- · For Single shades only; Not available with Day & Night Shades
- Not available for shades with banding options (Ribbon Banding and Edge Banding)







Seamed Valance

Note: When the valance width exceeds the fabric width, the valance will be seamed along the edge of the left shade.

Side By Side Roman Shades

Side by Side shades will match the batten seams, starting from the top of the shades and continuing down to the bottom of the shortest shade within the order*. Must be ordered at the same time, and the following criteria must be identical in:

- Room
- Lift system
- Mount type
- · Shade style & shade banding style
- Fabric color
- Fabric lining option
- Fabric orientation (applies to AC0401 fabric only)
- · Valance type & valance return type
- For Soft Fold and Flat Fold with Batten Back shades only; Side by Side not available for Flat Fold without Seams.
- Side by side seam alignment will be within a 1/8" tolerance.
- Battens are not guaranteed to align without Side by Side is selected.
- If the side by side option is not selected, even if order details are identical/or if ordered at different times, the tolerance is 7/16".



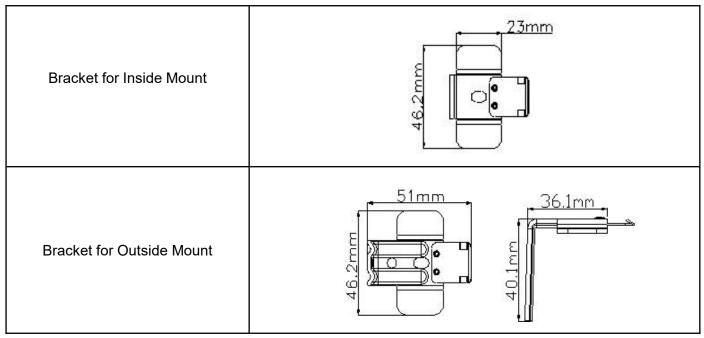




*Example: If multiple shades as a side by side have different order heights, the battens will align up to the end of the shortest shade. Subsequently, the remaining length on the longer shades would be adjusted within the last 1-2 panels. This means when the shades are fully raised, fabric stacks may appear slightly different.

Hardware & Accessories

Bracket Dimensions



Magnetic Hold-Down

- Available for OM shades
- The magnet catch, which needs to be installed at the job site, can be found in the hardware box.
- For Single Roman Shades (right), the magnet will be preinstalled at the factory on the bottom backside of the shade.
- For Day & Night Roman Shades (left), the magnet will be preinstalled at the factory on the back of the hem bar of the back roller shade.
- Not recommended for metal door applications

Available colors for Magnet Catch

- · Default: Nickel-Plated
- Optional: Pure White, Silk White, Bisque, Pearl, Bright Brass, Antique Brass, Black, Crisp Linen, String, Sea Mist, Stone Gray, Brown Gray, Taupe Gray



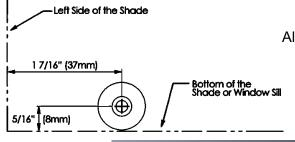






Magnet

Magnet Catch



Allow extra wall space for installation of the magnet catch:

- 1 7/16" from the side edge of the shade
- 5/16" from the bottom edge of the shade or window sill



Hardware & Accessories

Item	Drawing	Item	Drawing
Spring Box for Roman		Female Bracket	
Male Bracket (Inside Mount)		Male Bracket for Cordless (Outside Mount)	
Magnetic Hold Down (Optional)	Front View Side View	Male Bracket for Cordless Day & Night (Outside Mount)	+
Cordless Pole (Optional) 36" & 60"		Handle for Rear Roller of Cordless D&N	
Max 2 poles per shade		Space Block (Optional for Outside mount)	
Pole attachment only Max 2 per shade	Screw-on design; compatible with most screw tip poles	mounty	Note: 10mm thickness for one, 18mm thickness for two

Fabric List

> NEW FABRICS

Sheer & Semi-Opaque

Collection Name	Fabric Code	Color Code	Color Name	Price Group	Composition	Fabric Width	Railroading	Seam	Decorative Pillow	Iron Instructions
	AC0402	F1084	Dim Gray	1	100% Polyester	110"	No	No	No	Do Not Iron
	AC0402	F1085	Dim Ecru	1	100% Polyester	110"	No	No	No	Do Not Iron
Sheer Elegance	AC0401	F1082	Corn White	2	68% Polyester 32% Cotton	110"	Standard; Non-railroad Optional	No	No	Do Not Iron
	AC0401	F1083	Sea Green	2	68% Polyester 32% Cotton	110"	Standard; Non-railroad Optional	No	No	Do Not Iron
Sheer Elegance	AB0665	F1470	Cloud White	2	100% Polyester	129"	No	No	No	Iron, Low
Valencia	AA0217	F0255	Greige	1	43% Cotton 57%Polyester	57"	Yes	Yes	Yes	Iron, Low
Turonoia	AB0202	F0145	Rich Wheat **	2	31% Linen 27%Polyester 25% Cotton 17% Rayon	55"	Yes	Yes	Yes	Do Not Iron
Blake	AA0211	F0243	Brown	3	69%Polyester 31%Linen	124"	No	No	Yes	Iron, Low
Diake	AA0215	F0247	Dark Slate	3	90%Polyester 10%Linen	122"	No	No	No	Iron, Low
Dooballa	AB0301	F0224	Vanilla	3	100% Silk	55"	Yes	Yes	Yes	Do Not Iron
Rochelle	AB0301	F0228	French Roast	3	100% Silk	55"	Yes	Yes	Yes	Do Not Iron
	AA0306	F0229	Pearl White	2	100% Polyester	60"	Yes	Yes	Yes	Iron, Low
	AA0306	F0233	Toast	2	100% Polyester	60"	Yes	Yes	Yes	Iron, Low
NA (* 1	AA0306	F0232	Earth	2	100% Polyester	60"	Yes	Yes	Yes	Iron, Low
Windsor	AA0306	F0231	Smoke	2	100% Polyester	60"	Yes	Yes	Yes	Iron, Low
	AA0306	F0234	Tarmac	2	100% Polyester	60"	Yes	Yes	Yes	Iron, Low
	AA0306	F0230	Neutral Gray	2	100% Polyester	60"	Yes	Yes	Yes	Iron, Low
	AA0210	F0183	Milk	2	54%Linen 46% Cotton	53"	Yes	Yes	Yes	Do Not Iron
	AA0210	F0184	Warm White	2	54%Linen 46% Cotton	53"	Yes	Yes	Yes	Do Not Iron
	AA0210	F0185	Pebble	2	54%Linen 46% Cotton	53"	Yes	Yes	Yes	Do Not Iron
	AA0210	F0186	Rich Gold	2	54%Linen 46% Cotton	53"	Yes	Yes	Yes	Do Not Iron
	AA0210	F0189	Loden Green	2	54%Linen 46% Cotton	53"	Yes	Yes	Yes	Do Not Iron
Lakeside	AA0210	F0191	Claret	2	54%Linen 46% Cotton	53"	Yes	Yes	Yes	Do Not Iron
	AA0210	F0190	Deep Ocean	2	54%Linen 46% Cotton	53"	Yes	Yes	Yes	Do Not Iron
	AA0210	F0188	Chocolate Brown	2	54%Linen 46% Cotton	53"	Yes	Yes	Yes	Do Not Iron
	AA0210	F0187	Steel Gray	2	54%Linen 46% Cotton	53"	Yes	Yes	Yes	Do Not Iron
	AA0210	F0192	Jet Black	2	54%Linen 46% Cotton	53"	Yes	Yes	Yes	Do Not Iron
**F0145 Rich Whe										

Fabric List

> NEW FABRICS

Semi-Opaque

Collection Name	Fabric Code	Color Code	Color Name	Price Group	Composition	Fabric Width	Railroading	Seam	Decorative Pillow	Iron Instructions
	AA0206	F1089	Optic White	2	100% Polyester	110"	No	No	Yes	Iron, Low
	AA0206	F1090	Warm White	2	100% Polyester	110"	No	No	Yes	Iron, Low
	AA0206	F1102	Greige	2	100% Polyester	110"	No	No	Yes	Iron, Low
	AA0206	F1091	Taupe	2	100% Polyester	110"	No	No	Yes	Iron, Low
	AA0206	F1092	Sky Gray	2	100% Polyester	110"	No	No	Yes	Iron, Low
	AA0206	F1093	Dove Gray	2	100% Polyester	110"	No	No	Yes	Iron, Low
Caroline	AA0206	F1094	Pale Green	2	100% Polyester	110"	No	No	Yes	Iron, Low
	AA0206	F1095	Deep Khaki	2	100% Polyester	110"	No	No	Yes	Iron, Low
	AA0206	F1096	Light Brown	2	100% Polyester	110"	No	No	Yes	Iron, Low
	AA0206	F1097	Terra Cotta	2	100% Polyester	110"	No	No	Yes	Iron, Low
	AA0206	F1098	Dark Brown	2	100% Polyester	110"	No	No	Yes	Iron, Low
	AA0206	F1099	Navy	2	100% Polyester	110"	No	No	Yes	Iron, Low
	AA0206	F1100	Medium Blue	2	100% Polyester	110"	No	No	Yes	Iron, Low
	AA0355	F1621	Dusk Blue	2	100% Polyester	108"	No	No	Yes	Iron, Low
	AA0355	F1622	Coronet Blue	2	100% Polyester	108"	No	No	Yes	Iron, Low
	AA0355	F1623	Dark Shadow	2	100% Polyester	108"	No	No	Yes	Iron, Low
	AA0355	F1624	Paloma	2	100% Polyester	108"	No	No	Yes	Iron, Low
	AA0355	F1625	Cloudburst	2	100% Polyester	108"	No	No	Yes	Iron, Low
Alma	AA0355	F1626	Whitecap Gray	2	100% Polyester	108"	No	No	Yes	Iron, Low
	AA0355	F1627	Doeskin	2	100% Polyester	108"	No	No	Yes	Iron, Low
	AA0355	F1628	Whisper White	2	100% Polyester	108"	No	No	Yes	Iron, Low
	AA0355	F1629	Chalk White	2	100% Polyester	108"	No	No	Yes	Iron, Low
	AA0355	F1631	Plum	2	100% Polyester	108"	No	No	Yes	Iron, Low

Fabric List

Opaque

P-il Ocean Billion Inc.										
Collection Name	Fabric Code	Color Code	Color Name	Price Group	Composition	Fabric Width	Rail- roading	Seam	Pillow	Iron Instructions
	AB0204	F0193	Vanilla Ice	2	63% Cotton 37%Polyester	60"	Yes	Yes	Yes	Iron, Medium
	AB0204	F0194	Sand	2	63% Cotton 37%Polyester	60"	Yes	Yes	Yes	Iron, Medium
Lorraine	AB0204	F0195	Espresso	2	63% Cotton 37%Polyester	60"	Yes	Yes	Yes	Iron, Medium
Lorranie	AB0204	F0196	Sedona Sage	2	63% Cotton 37%Polyester	60"	Yes	Yes	Yes	Iron, Medium
	AB0103	F0031	Black Gingham	2	100% Cotton	56"	Yes	No	Yes	Do Not Iron
	AA0201	F0058	Seal Brown	2	31% Cotton 69% Polyester	58"	Yes	Yes	Yes	Iron, Low
	AA0307	F0235	Egret	2	100% Polyester	60"	Yes	Yes	Yes	Iron, Low
	AA0307	F0236	Rich Cream	2	100% Polyester	60"	Yes	Yes	Yes	Iron, Low
Seabreeze	AA0307	F0239	Tapestry Gold	2	100% Polyester	60"	Yes	Yes	Yes	Iron, Low
	AA0307	F0237	Silver Sage	2	100% Polyester	60"	Yes	Yes	Yes	Iron, Low
	AA0307	F0238	Ebony	2	100% Polyester	60"	Yes	Yes	Yes	Iron, Low
	AB0203	F0177	Linen	2	78% Polyester 20% Rayon 2% Linen	56"	No	Yes	Yes	Iron, Low
	AB0203	F0180	Old Gold	2	78% Polyester 20% Rayon 2% Linen	56"	No	Yes	Yes	Iron, Low
Ella	AB0203	F0181	Spa	2	78% Polyester 20% Rayon 2% Linen	56"	No	Yes	Yes	Iron, Low
	AB0203	F0182	Spice	2	78% Polyester 20% Rayon 2% Linen	56"	No	Yes	Yes	Iron, Low
	AB0203	F0178	Java	2	78% Polyester 20% Rayon 2% Linen	56"	No	Yes	Yes	Iron, Low
	AA0305	F0210	Corn Silk White	2	100% Polyester	60"	Yes	Yes	Yes	Iron, Medium
	AA0305	F0211	Khaki	2	100% Polyester	60"	Yes	Yes	Yes	Iron, Medium
	AA0305	F0214	Sky Blue	2	100% Polyester	60"	Yes	Yes	Yes	Iron, Medium
	AA0305	F0216	Olivine	2	100% Polyester	60"	Yes	Yes	Yes	Iron, Medium
Taylor	AA0305	F0221	Orange Spice	2	100% Polyester	60"	Yes	Yes	Yes	Iron, Medium
	AA0305	F0219	Puce	2	100% Polyester	60"	Yes	Yes	Yes	Iron, Medium
	AA0305	F0220	Tango Red	2	100% Polyester	60"	Yes	Yes	Yes	Iron, Medium
	AA0305	F0261	Navy	2	100% Polyester	60"	Yes	Yes	Yes	Iron, Medium
	AA0305	F0217	India Ink	2	100% Polyester	60"	Yes	Yes	Yes	Iron, Medium

Fabric List

Opaque

o paqao										
Collection Name	Fabric Code	Color Code	Color Name	Price Group	Composition	Fabric Width	Rail- roading	Seam	Pillow	Iron Instructions
	AA0902	F1054	Oyster 0021	3	100% Linen	114"	No	Yes	Yes	Do Not Iron
	AA0902	F1057	Champagne 2598	3	100% Linen	114"	No	Yes	Yes	Do Not Iron
	AA0902	F1058	Gray 3232	3	100% Linen	114"	No	Yes	Yes	Do Not Iron
	AA0902	F1055	Flax 0024	3	100% Linen	114"	No	Yes	Yes	Do Not Iron
Libeco™	AA0901	F1049	Optic White 0020	3	100% Linen	54"	Yes	Yes	Yes	Do Not Iron
Belgian Linen	AA0901	F1050	Pewter 8027	3	100% Linen	54"	Yes	Yes	Yes	Do Not Iron
	AA0901	F1052	Silver 8045	3	100% Linen	54"	Yes	Yes	Yes	Do Not Iron
	AA0901	F1053	Shale 8046	3	100% Linen	54"	Yes	Yes	Yes	Do Not Iron
	AA0901	F1051	Warm Gray 8029	3	100% Linen	54"	Yes	Yes	Yes	Do Not Iron
	AB0704	F1061	Sag Harbor 0006	3	100% Linen	102"	No	Yes	Yes	Do Not Iron
	AB0702	F1059	Oxford Stripe 0010	3	100% Linen	54"	No	Yes	Yes	Do Not Iron
	AA0802	F1069	Linen White **	2	95% Polyester 5% Linen	110"	Yes	Yes	Yes	Do Not Iron
	AA0320 / AB0320	F1067	Taupe	3	100% Polyester	60"	Yes	Yes	Yes	Do Not Iron
Solids	AA0320	F1068	Graphite Gray	3	100% Polyester	60"	Yes	Yes	Yes	Do Not Iron
Jonas	AA0319	F1064	Anti White	3	100% Polyester	60"	Yes	Yes	Yes	Do Not Iron
	AA0319	F1062	Khaki	3	100% Polyester	60"	Yes	Yes	Yes	Do Not Iron
	AA0319	F1063	Slate Gray	3	100% Polyester	60"	Yes	Yes	Yes	Do Not Iron
	AB0635	F1073	Sky Blue	2	85% Polyester 15% Rayon	110"	No	No	Yes	Do Not Iron
	AB0635	F1075	Cadet Gray	2	85% Polyester 15% Rayon	110"	No	No	Yes	Do Not Iron
	AB0635	F1072	Olive Green	2	85% Polyester 15% Rayon	110"	No	No	Yes	Do Not Iron
	AB0635	F1074	Camel	2	85% Polyester 15% Rayon	110"	No	No	Yes	Do Not Iron
	AB0636	F1076	Cosmic Latte	2	85% Polyester 15% Rayon	110"	No	No	Yes	Do Not Iron
	AB0636	F1078	Ash Gray	2	85% Polyester 15% Rayon	110"	No	No	Yes	Do Not Iron
Patterns	AB0636	F1079	Dark Cerulean	2	85% Polyester 15% Rayon	110"	No	No	Yes	Do Not Iron
	AB0636	F1077	Charcoal	2	85% Polyester 15% Rayon	110"	No	No	Yes	Do Not Iron
	AB0637	F1080	Snow White	2	100% Polyester	110"	No	No	Yes	Do Not Iron
	AB0637	F1081	Field Drab	2	100% Polyester	110"	No	No	Yes	Do Not Iron
	AB0637	F1101	Moss Green	2	100% Polyester	110"	No	No	Yes	Do Not Iron
	AB0634	F1071	Woolen White	2	70% Polyester 30% Rayon	110"	No	No	Yes	Do Not Iron
	AB0634	F1070	Woolen Gray	2	70% Polyester 30% Rayon	110"	No	No	Yes	Do Not Iron

Fabric List

Roman Fabric Notes:

- When selecting sheer fabrics, blackout lining is recommended for AeroLite Cordless, Continuous cord loop, Motorization, and Day & Night. Translucent lining can be specified as an option- when specified as such, the concealment flap will be lined with blackout lining.
- Fabric by the yard is available for Roman fabrics. (Max 10 yards) Please refer to the appendix in the Retail Guide for pricing.
- 3. 100% silk fabrics (Rochelle collection) are not available in Flat Fold without Seams.
- 4. Sheer fabrics are not available in Soft Fold shades.
- 5. The Lakeside Collection is not available in Soft Fold shades.

Discontinued Roman Fabrics:

<u>Sheer</u>

- F0259 Quarry, Sheer Elegance AA0309
- F0258 Almond Oil, Sheer Elegance AA0309
- F0257 White, Sheer Elegance AA0308

Opaque

- **F0256 Cream**, Taylor AA0110
- F0213 Butter, Taylor AA0305
- F0212 Wheat, Taylor AA0305
- F1066 Mint White, Solids AA0320
- **F0215 Olive**, Taylor AA0305
- F0218 Slategray, Taylor AA0305
- F0179 Graphite, Ella AB0203
- F1065 Silver Gray, Solids AA0320
- F0176 Oatmeal, Ella AB0203
- F0175 Washed White, Ella AB0203
- F1056 Oatmeal 0003, Libeco Belgian Linen AA0902

Semi-Opaque

- F0242 Bright White, Blake AA0211
- F0244 Sparkle, Blake AA0211
- F0222 Gold, Rochelle AB0301
- F0139 Natural White, Valencia AA0501
- F0241 Nature, Blake AA0211
- F0248 Wispy Stripe, Blake AA0216
- F0240 Pure White, Blake AA0211
- F0226 Old Silver, Rochelle AB0301
- F0245 Cameo, Blake AA0213
- F0225 Silk White, Rochelle AB0301
- F0246 Warm Sand, Blake AA0214
- F0223 Pearl, Rochelle AB0301
- F0227 Copper, Rochelle AB0301

Roman Day & Night – Roller Fabric List

Light Filtering Sheer & Natural Fabrics

	Fabric List					
Collection Name	Color Code	Color Name	Max Width	Material		
Sheer	F0908	Linen Weave	110"	100% Polyester		
Sileei	F0838	Onyx	106"	100% Polyester		
	F1538	Soft White				
	F1539	Eggshell				
Dazzle	F1540	Pewter Green	110"	100% Polyester		
	F1541	Charcoal				
	F1542	Ink				
Caroline	F0867	White sand	96"	22% Polyester, 61% Paper, 17% Jute		
	F0656	Snow White				
	F0657	Honey				
Phuket	F0659	Black Olive	96"	82% Paper, 18% Polyester		
Fliuket	F0660	Grey Fog		oz % Faper, To % Folyester		
	F0661	Dust				
	F0868	Dough				
	F0662	Seashell White				
Bora Bora	F0663	Straw	96"	82% Paper, 18% Polyester		
	F0869	Cinnamon				
Sumatra	F0854	Fog	96"	22% Polyester, 78% Paper		
	F0856	Raffia				
	F0857	Haystack				
Java	F0858	Natural	78"	9% Polyester, 91% Paper		
	F0859	Sage				
	F1562	Toasted Brown				
	F1290	Frost				
Riviera	F1291	Sugar Cane	94.5"	Paper 84%		
INVICIA	F1292	Honey	34.5	Polyester 16%		
	F1293	Metal				
Lake Tahoe	F1577	Stone	96"	27.7% Polyester, 72.3% Paper		
	F1599	Cottage Linen				
Scarlett	F1600	Seashell	118"	95.5% Polyester, 4.5% Linen		
000,101	F1601	Crema	_	30.0701 diyester, 4.070 Emeri		
	F1602	Stone				

Roman Day & Night – Roller Fabric List

Light Filtering Designer Fabrics

	Fabric Lis	it		Metavial		
Collection Name	Color Code Color Name		Max Width	Material		
Kendra	F0890	LF Foliage	106"	100% Polyester		
	F0883	Brownie	106"			
	F0876	Pearl				
	F0877	Barley				
	F0878	Sandstone				
	F0879	Toast				
Francis	F0882	Espresso		100% Polyester		
Fidilos	F0884	Oatmeal	110"	100 % Folyestel		
	F0885	Doe				
	F0886	Shale				
	F0887	Jet				
	F0888	Black				
	F0889	Denim				
	F0891	Linen Flax				
	F0893	Linen Natural				
Breeze	F0894	Linen Khaki	110"	85.4% Polyester, 14.6% Linen		
Dieeze	F0895	Linen Dune		05.4 % Folyester, 14.0 % Einen		
	F0896	Linen Graphite				
	F0927	Linen Almond Milk				
	F0870	Wheat				
	F0871	Platinum				
Clarissa	F0872	Tobacco Brown	110"	100% Polyester		
Ciarissa	F0873	Sable Brown		100701 Olyester		
	F0874	Burlap				
	F0928	Porcelain				
	F0747	Maple				
Hayes	F0748	Hickory	106"	100% Polyester		
riayes	F0749	Birch	100	100701 Olyester		
	F0751	Mahogany				
	F0738	Moonscape				
	F0739	Cove				
Valerie	F0740	Dolphin	106"	100% Polyester		
Valorio	F0741	Pomegranate	100	100701 Glyester		
	F0742	Sapphire				
	F0743	Silhouette				
	F0752	Daylight				
Emery	F0754	Khaki	110"	100% Polyester		
	F1560	Chiffon	_	100 /01 Olycatol		
	F1561	Maize				
	F1120	Pewter				
	F1121	Egret				
Brook	F1122	Smoke	110"	100% Polyester		
	F1123	Beige				
	F1157	Latte				

Roman Day & Night - Roller Fabric List

Light Filtering Designer Fabrics (Cont.)

	Fabric Lis	st			
Collection Name	Color Code	Color Name	Max Width	Material	
	F1445	Snow			
Chelsea	F1446	Cream	110"	100%	
Cheisea	F1448	Stone	110	Polyester	
	F1449	Caviar			
	F1450	Snow			
	F1451	Cream		100%	
Sierra	F1452	Natural	110"	Polyester	
	F1453	Stone		1 olyester	
	F1454	Caviar			
	F1436	Goldmine			
	F1437	Starry Night		100% Polyester	
Shimmer	F1438	Silver	110"		
	F1439	Pewter			
	F1440	Midnight			
	F1484	Mist Gray			
Amelia	F1485	Heather Gray	118"	100% Polyester	
Amena	F1486	Heather Charcoal	110	100 % Folyestel	
	F1487	Heather Smoke			
	F1551	Porcelain			
	F1552	Almond			
	F1553	Light Khaki		100% Polyester	
Lola LF	F1554	Wheat			
LUIA LI	F1555	Platinum	118"		
	F1556	Cement			
	F1557	Pewter			
	F1558	Iron			
	F1559	Indigo			

Room Darkening Fabrics

	Fabric Lis	st			
Collection Name	Color Code	Color Name	Max Width	Material	
	F0853	RD Foliage			
	F1514	Winter White	118"	100% Polyester	
Garden	F1515	Ecru			
Garden	F1516	Cinnamon	110		
	F1517	Forest			
	F1518	Midnight			
Luxe	F0818	Flint	94.5"	100% Polyester	
Cambria **	F0850	lvory	118"	100% Polyester with foam	
Cambria	F0852	Jet	110	backing	

^{**}Cambria, Glamour, and Maui RD fabrics are not available in Massachusetts (MA). These fabrics are not allowed to be sold in the state of MA because the fabric may contain flame retardant chemicals banned by the new Massachusetts law.

Roman Day & Night - Roller Fabric List

Room Darkening Fabrics (Cont.)

Fabric List						
Collection Name		Color Name	Max Width	Material		
	F0841	Persimmon				
	F0842	Limelight				
	F0844	Aquamarine				
	F0845	North Sea	-			
	F0846	Rose				
01 **	F0848	Violet	4.40"	100% Polyester with foam		
Glamour **	F1108	White	118"	backing		
	F1109	Stone Gray	1			
	F1110	Broken White				
	F1111	Cloudy Gray				
	F1112	Gray				
	F1113	Anthracite Gray				
Maui (RD) **	F0830	Almond	110"	80% Polyester, 20% Linen		
	F0827 Latte					
Jamaica	F0828	Crystal	94.5"	100% Polyester		
	F0829	Biscuit				
	F0831	Mushroom				
Bermuda	F0832	Cocoa	94.5"	100% Polyester		
	F0834	Charcoal				
	F0822	Pure White				
	F0823	Cream/Ash				
Fiji	F0824	Flax/Brown	90"	100% Polyester		
	F0825	Chocolate/Cream				
	F0826	Charcoal/Brown				
Bridget	F1030	Cream	110"	100% Polyester with foam		
	F1041	Latte	1.0	backing		
	F1455	Porcelain				
	F1456	Almond				
	F1457	Light Khaki				
	F1458	Wheat	4.40"	4000/ D 1		
Lola BO	F1459	Platinum	118"	100% Polyester		
	F1460	Cement	_			
	F1461	Pewter	_			
	F1462	Iron	_			
	F1463 F1532	Indigo				
	F1532	Powder Steel	+			
	F1533	Silver Satin	+			
Clarissa RD	F1534	Golden Straw	118"	100% Polyester		
	F1536	Coffee Bean	+			
1	F1550	Confee Beam	+			
	F1530	Maize				
Summerland	F1511	Sterling	118"	90% Polyester, 10% Linen		
	F1312 F1479	White				
Cory	F1479	lvory	118"	100% Polyester		
Cory	F1481	Sand	-	100 /0 1-Olyestel		
	1 1401	Janu				

^{**}Cambria and Glamour fabrics:

Roman Day & Night - Roller Fabric List

Solar Screens

	Fabric List				
Collection Name	Color Code	Color Name	Max Width	Material	
	F1158	Snow White			
Serene 1%	F1150	Silver	118"	100% Polyester	
Ocicie 170	F1149	Umber		100701 Olyestei	
	F1151	Steel			
	F1159	Polar White			
Flow 5%	F1152	Wheat	118"	100% Polyester	
	F1154	Quarry Stone	_		
	F1153	Ink			
	F1232	Snow White	_		
Serene 3%	F1233	Silver	118"	100% Polyester	
	F1234 F1235	Umber Steel	_	·	
	F1235	Snow White			
Serene 7%	F1240	Silver	118"	100% Polyester	
	F1241	Polar White			
	F1244	Wheat	_		
Flow 1%	F1246	Quarry Stone	118"	100% Polyester	
	F1247	Ink	-		
	F1248	Polar White			
	F1249	Wheat	-	100% Polyester	
Flow 7%	F1250	Quarry Stone	118"		
	F1251	Ink	-		
	F1252	Soft White			
	F1253	Canvas			
Windsong 1%	F1254	Graphite	118"	100% Polyester	
	F1255	Raven Black			
	F1260	Soft White			
	F1261	Canvas			
\A/CI	F1262	Nickel	440"	4000/ Dalamatan	
Windsong 5%	F1263	Graphite	118"	100% Polyester	
	F1264	Eclipse			
	F1265	Raven Black			
Lakoviou 20/	F1270	Light Taupe	118"	100% Delvector	
Lakeview 3%	F1271	Sand Drift	110	100% Polyester	
Lakeview 7%	F1266	Flax	118"	100% Polyester	
Landview 170	F1267	Yellow Stone	110	100 /0 FUIYESIEI	
Lakeview 10%	F1268	Frost Gray	118"	100% Polyester	
Lakeview 1070	F1269	Java	110	100 /01 Olycolci	
	F1274	Travertine			
Meadows 1%	F1275	Mushroom	118"	100% Polyester	
	F1276	Sun Buff			
Meadows 3%	F1272	Rustic Brown	118"	100% Polyester	
	F1273	Earth Brown	1.0		
	F1280	Egg Shell	_		
1.1.11	F1277	Sweet Cream	440"	4000/ D : :	
Jubilee 3%	F1278	Steel Blue/Beige	118"	100% Polyester	
	F1279	Chestnut	_		
	F1281	Coal			

Roman Day & Night - Roller Fabric List

Solar Screens

	Fabric List				
Collection Name	Color Code	Color Name	Max Width	Material	
	F1519	Chalk			
	F1520	Pearl Linen			
	F1521	Pearl			
Moon 5%	F1522	Pearl Pewter	118"	100% Polyester	
	F1523	Charcoal Chestnut			
	F1524	Charcoal Gray			
	F1525	Raven Black			

Solar Screens (Commercial)

	Fabric Lis	st ·		Material	
Collection Name	Color Code	Color Name	Max Width		
	F0355	Pearl			
	F0356	Pearl/Linen			
A300 (1%)	F0357	Pearl/Pewter	118"	30% Polyester, 70% PVC	
	F0359	Charcoal/Gray			
	F0358	Charcoal/Chestnut			
	F0360	Pearl			
	F0361	Pearl/Linen			
A300 (3%)	F0362	Pearl/Pewter	118"	30% Polyester, 70% PVC	
	F0363	Charcoal/Chestnut			
	F0364	Charcoal/Gray			
A100 (3%)	F0400	Oyster/Beige	118"	20% Balyantar 70% BVC	
A100 (3%)	F0404	Black/Straw	110	30% Polyester, 70% PVC	
A820 (3%)	F0407	Oyster/Pewter	118"	30% Polyester, 70% PVC	
	F0365	Pearl			
	F0366	Pearl/Linen			
A300 (5%)	F0367	Pearl/Pewter	118"	30% Polyester, 70% PVC	
	F0368	Charcoal/Chestnut			
	F0369	Charcoal/Gray			
	F0387	Chalk			
A400 (5%)	F0388	Chalk/Beige	118"	30% Polyester, 70% PVC	
A400 (370)	F0389	Chalk/Pewter			
	F0391	Charcoal/Chestnut			
A300 (10%)	F0370	Pearl	118"	30% Polyester, 70% PVC	
A400 (10%)	F0396	Charcoal	118"	30% Polyester, 70% PVC	
AB600 (5%)	F0897	Wave	118"	30% Polyester, 70% PVC	
AD000 (370)	F0898	Tweed		30 % Folyester, 70 % F VC	
AB600 (8%)	F0899	Cappuccino	98"	30% Polyes <i>t</i> er, 70% PVC	
VP000 (0 \0)	F0900	Smoke	Railroad 98" to 118"	30 % Folyestel, 70% PVC	
	F0443	Chalk			
	F0444	Beige	98"		
W120 (12%)	F0446	Tawny	98" Railroad 98" to 118"	30% Polyester, 70% PVC	
	F0447	Pewter	Trailload 30 to 110		
	F0448	Chestnut			

Fabric Information & Additional Options

Please note that all fabrics will adjust to the environment, and the environmental changes. These adjustments may include color fading, fabric stretching, fabric shrinkage, or other damages.

Color Variation

- Natural fabrics especially linen, cotton and silk are made from natural materials. Color lot variations may occur to
 fabrics due to varying rates of color absorption during the color application process. Slight imperfections and variations
 in color are all part of the natural beauty of this product and should be considered to be normal and acceptable.
- Colors may appear to vary depending on the time of day and lighting type under which the product is observed. The appearance of color variation may also occur if the shade is partially or fully lowered.
- All fabric colors gradually fade due to UV exposure. If a shade is left half open for a long time without being fully
 lowered regularly, the fabrics will fade unevenly. Fabrics will fade more evenly if shades are lowered during the day.
 Naturally, parts of the shades that are overlapped by another piece of fabric will not receive as much sun exposure,
 and thus the rate in which it fades will be slower than those parts that are more exposed.
- For the best color match, order all matching shades for a room at the same time. Pattern availability and color lot match between orders cannot be assured. Any variation in color is in accordance with industry standards.
- · Light will penetrate through the pin holes of seams/stitching.
- Actual fabric colors may vary slightly from the images we provide.

Wrinkles

- Natural fibers, such as linen, cotton and silk, are fairly inelastic, tend to have wrinkles, and are prone to shrinkage. The
 tendency to wrinkle is often considered as part of the fabric's unique characteristic. If your Roman shades are wrinkled,
 hang the shade in a fully lowered position for a few days. It will help minimize the wrinkles, allowing them to usually
 disappear naturally.
- Disclaimer: Ironing fabrics labeled *Do Not Iron* may damage the fabric and will void the warranty.

Surface Imperfections

- Due to the nature of fibers and the weaving process, some "imperfections" such as slubs in the weave are normal and are not considered to be defects. Slubs in silk, linen and cotton are expected for their unique and natural beauty, and should not be considered to be defects.
- Imperfections on fabrics in longer lengths may occur. These are caused by the weaving process.
- There is a <u>maximum of 10 yards</u> for fabric by the yard as surface imperfections in longer lengths may occur. These imperfections will be marked with a label.

Asymmetry

- Due to the natural characteristics of fabrics, slight shrinkage and stretching may occur. Variations in size and shape of the shade are to be expected and deemed acceptable. These variations may cause slight asymmetry and may alter the appearance of the finished shade.
- Specifically, you may notice a slight variation in width and/or length on one of the shades compared to what was ordered. Even with shrinkage control in the manufacturing process, most linen, cotton, and silk fabrics tend to shrink during or after production. Thus, the width and length of the shade may have changed slightly after the shade has been in operation for some time. Washing the shade can further intensify this shrinkage.
- Width and length difference between different shades may occur due to fabric shrinkage and manufacturer tolerance. Thus the length of the shade and the segment height between two shades would be different, even if the shades were ordered as the same size.
- After the Roman shade has been installed, the weight of the fabric, the size of the shade and environmental factors can all affect the extent to which a shade will settle. Since this process is somewhat unpredictable, the final drop of the shade may vary by up to +/- 10mm. The shades may take 1 to 2 weeks of hanging to allow the fabric to drop to the required length.
- Weave skewing of fabrics is common during the weaving process. Pattern asymmetry can occur on patterned fabrics, where the pattern on the right side of the shade may not match up with the left.

Fabric Information & Additional Options

Pattern Alignment

- Pattern alignment cannot be guaranteed from one shade to the next. All patterns are oriented differently on the fabric roll. The pattern alignment also depends on where the fabric has been cut on the roll.
- · Patterned fabric will not be railroaded.
- · Patterns on shades and valances may not be perfectly straight. Slight biases may occur.

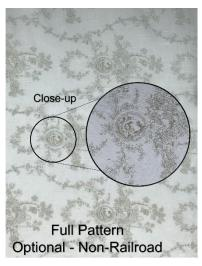
Complete Fabric Patte	omplete Fabric Patterns						
Fabric	Full Fabric Pattern	Fabric	Full Fabric Pattern				
Patterns, AB0637 F1080 Snow White F1081 Field Drab F1101 Moss Green		Sheer Elegance, AC0401 F1082 Corn White F1083 Sea Green (Cont. on next page)					
Sheer Elegance, AC0402 F1084 Dim Gray		Sheer Elegance, AC0402 F1085 Dim Ecru					
Libeco, AB0704 F1061 Sag Harbor 0006	For Sag Harbor, the complete fabre 26". The pattern is always kept ce depending on the width of the sha	ntered for all shade width	ns but the patterns will align at around 23" & 71" in width.				
	23" Width	233 = 43	71" Width				


Fabric Information & Additional Options

AC0401 Sheer Elegance Collection, Fabric Orientation

- For the AC0401 Sheer collection (F1082 Corn White and F1083 Sea Green), the standard orientation has changed. Railroad orientation is **standard** and non-railroad orientation is **optional**. Below is a full pattern and close-up view of the fabric pattern based on the orientation.
- Note that the standard railroad orientation will have a max height of 96" for Motorized applications in Flat Fold without Seams. For 102" max height, select optional non-railroad orientation.

Fabric	System	Style	Max Height – Non-Railroad: Optional	
AC0401	Motorized	Flat Fold without Seams	102"	96"
F1082 Corn White	Motorized D&N	Flat Fold with Batten Back	102"	102"
F1082 Com White F1083 Sea Green	All other lift systems	Flat Fold without Seams Flat Fold with Batten Back	96"	96"





AB0635 and AB0636 Patterns Collection, Standard Pattern & Reverse Pattern Options

- The following color options are available to be ordered in the reverse fabric pattern (opposite side of swatch).
- Exclusions: Not available for decorative pillow covers.

Collection Name	Fabric Code	Color Code	Color Name		
	AB0635	F1073	Sky Blue		
		F1075	Cadet Gray		
		F1072	Olive Green		
Dottorno		F1074	Camel		
Patterns	ADOCOC	F1076	Cosmic Latte		
		ADOCOC	ABOCOC	A DOCOC	F1078
	AB0636	F1079	Dark Cerulean		
		F1077	Charcoal		

		Color						
Pattern	Sky Blue	Cadet Gray	Olive Green		Cosmic Latte	Ash Gray	Dark Cerulean	Charcoal
Standard Pattern								
(Default)						$\langle \langle \rangle \rangle \langle \rangle$		
Reverse Pattern		2 () () () () () () () () () (() () () () () () () () () ()			XXXXXXXXXXXXXXXXXXXXXXXXXXXXXXXXXXXXXX	
(Optional)	**************************************	***************************************			XXX	XXXX	XXX	XXXX

Decorative Pillow Options

The Roman Shade fabric collection is available as decorative pillows covers on to complete in look.

- Select a pillow cover color from the current available Roman fabrics (few fabric exclusions apply).
- Available for in various sizes as Square or Lumbar pillows.
 - Note: Recommended applicable pillow insert size is not the same size as the cover (order) size itself.
- Select a style:
 - Knife Edge
 - Piping

Available Sizes

Squ	ıare	Lumbar		
Pillow Cover Size	Applicable Pillow Insert	Pillow Cover Size	Applicable Pillow Insert	
14"x14"	16"x16"	10"x14"	12"x16"	
16"x16"	18"x18"	10"x16"	12"x18"	
18"x18"	20"x20"	10"x18"	12"x20"	
20"x20"	22"x22"	12"x22"	14"x24"	
24"x24"	26"x26"	14"x24"	16"x26"	
		14"x18"	16"x20"	

Styles





Knife Edge

Piping

Fabric Exclusions

Available in all Roman fabrics except for the following:

- All Sheer Fabrics: Sheer Elegance AC0401, AC0402, & AB0665 Collections
- Blake AA0215 Collection
- Patterns AB0635 and AB0636 in <u>Reverse Pattern option</u>. The standard pattern option is available for decorative pillow covers.

Product Care

Roman Shades

Routine cleaning will help maintain the beauty of your shade.

Proper ways to clean Roman Shades:

- Use a hand held vacuum to remove debris
- Use a duster to remove any light dust
- Spot clean by using a soft cloth or sponge moistened with lukewarm water. Add mild detergent, if needed. Blot gently to avoid creasing or damaging the fabric. Rubbing can damage the fabric.

Proper ironing for Roman Shades:

- Iron low to medium, if necessary
- Do not iron fabrics that are 100% silk, 100% linen/cotton blend, or 100% cotton, or have Translucent Lining
- For specific ironing instructions for each fabric, please refer to the Fabric Collection chart.

